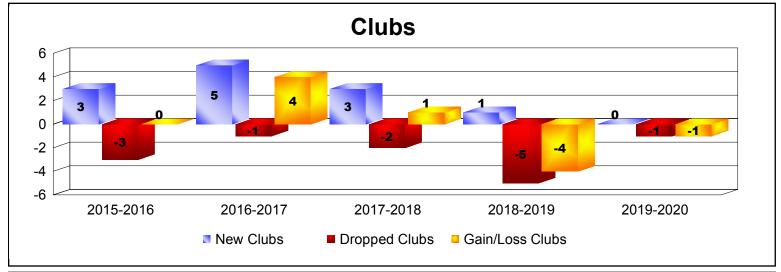
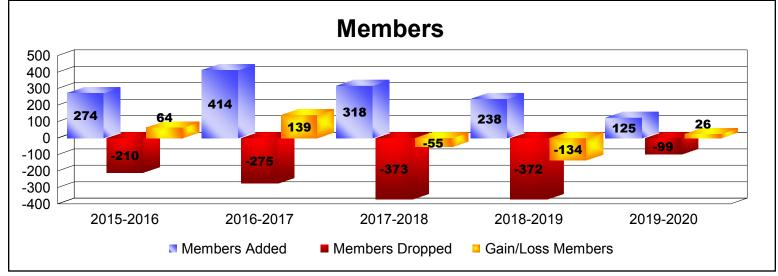
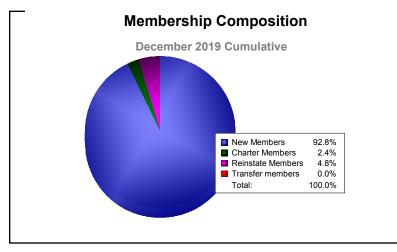
District 1 A

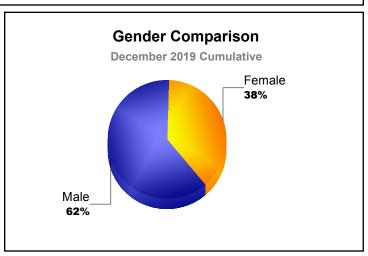
As of December 2019 Cumulative

Year	New Clubs	Dropped Clubs	Gain/ Loss Clubs	New Members	Charter Members	Reinstate Members	Transfer Members	Total Member Added	Total Members Dropped	Gain/ Loss Members
2015-2016	3	-3	0	146	109	12	7	274	-210	64
2016-2017	5	-1	4	252	141	15	6	414	-275	139
2017-2018	3	-2	1	210	80	12	16	318	-373	-55
2018-2019	1	-5	-4	166	33	32	7	238	-372	-134
2019-2020	0	-1	-1	116	3	6	0	125	-99	26
Average	2	-2	0	178	73	15	7	274	-266	8









MBR0065 Page 1 of 1 1/6/2020 4:31:09AM